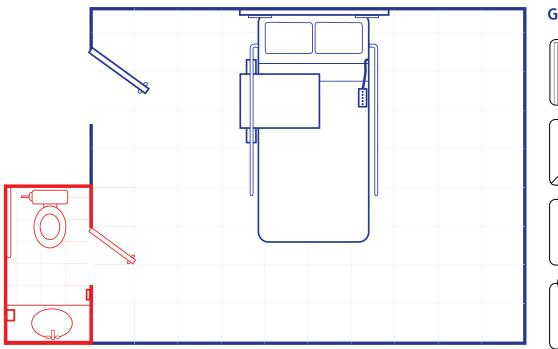


Isolation Room: Discharge Cleaning



Getting Started





Wipe down and remove appropriate equipment.



11

3

5

Ð

Remove linens place in soiled linen liner and wipe down linen hamper.

High dust horizontal surfaces

and fixtures.

Spot clean visible soil from low touch surfaces.

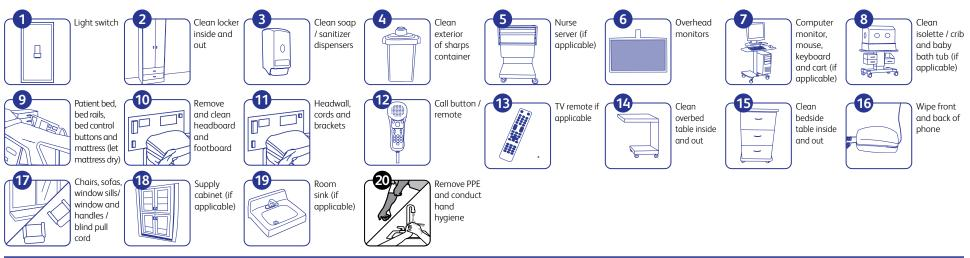
12

Report any room issues. remove PPE, conduct hand hygiene and put on new PPE.

Entry Areas



Patient Area

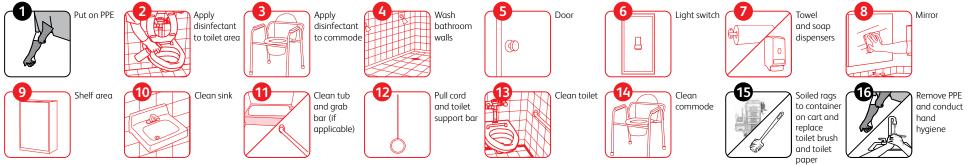


Restroom Area













Position cart at entryway. gather supplies and ladder.



a la

If present have pursing staff aather and remove patient's personal belongings.



8

Empty trash, clean inside and outside of trash can, remove infectious waste and remove any used supplies. Move bedside commode into the bathroom.



10 Wall washing.



Finishing Area



If you have any questions, please contact your supervisor.

* The hummingbird and wing shape logo is a trademark of Diversey, Inc ©2020 Diversey, Inc. All Rights Reserved. 58259-CHT en (20/091)